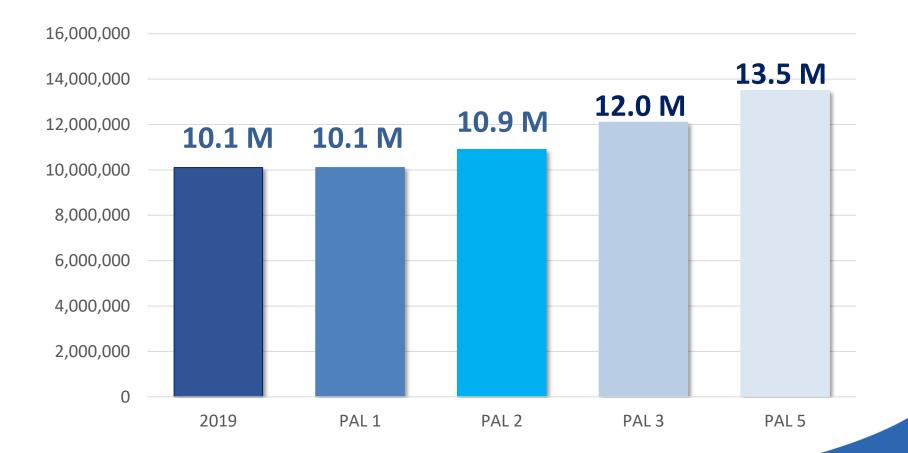
CLE Master Plan - Update



Planning Activity Levels (PALs)






Terminal Requirements: Critical Elements Deficiencies

Area	Description	Existing	PAL 1 & 2
Ticketing/ Check-in	Ticketing lobby is too narrow and does not provide adequate depth for the typical airline check-in process with self-service kiosk and queue and bag check-in processes	7,700 sq. ft.	11,200 sq. ft.
Checked Baggage Inspection Systems (CBIS)	Two additional explosive detection system (EDS) devices and up to 14 additional checked baggage resolution area (CBRA) stations are required by the end of the planning period (there are currently three EDS devices and 11 CBRA stations)	11,200 sq. ft.	19,500 sq. ft.
Security Screening Checkpoints	A consolidated centralized Security Screening Checkpoint (SSCP) is preferred and the existing SSCP's are not sized adequately for current and future security lane configurations.	21,200 sq. ft.	43,000 sq. ft.
Gate Waiting Areas	Many holdrooms are currently undersized for projected demand.	101,200 sq. ft.	163,500 sq. ft.
Gates	To accommodate future passenger and aircraft operation growth	45	53



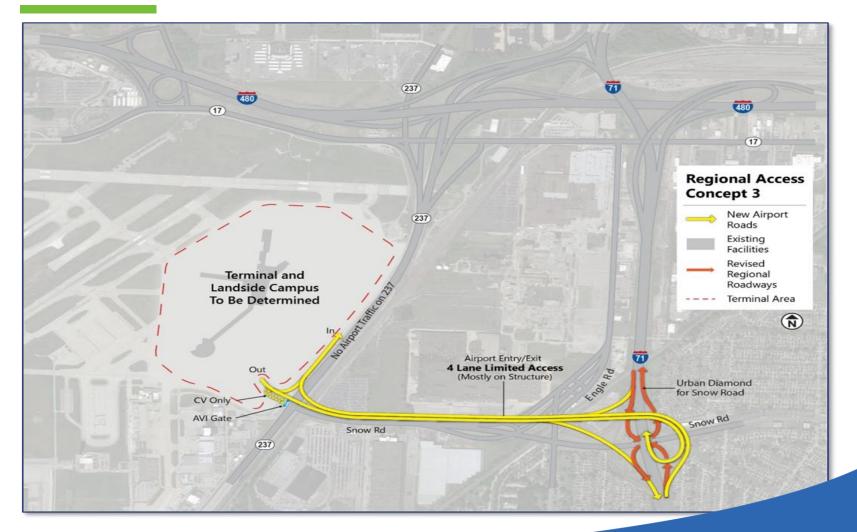
Landside Facility Requirements Summary

- Revised roadway system configuration
 - Increase distance between entrance and terminal
 - Eliminate traffic crossing inbound roadway
 Eliminate inbound traffic
 - Eliminate inbound traffic signals
- Improve walkability and convenience of Ground Transportation Center
- Add 4,000 walkable public parking spaces
- Add 600 Rental Car storage spaces
- Improve RTA accessibility and convenience



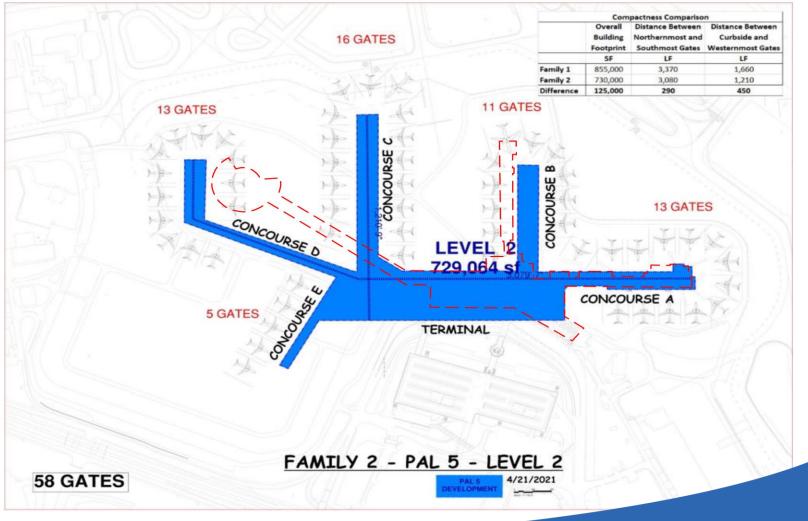


Regional Access Preferred Alternative



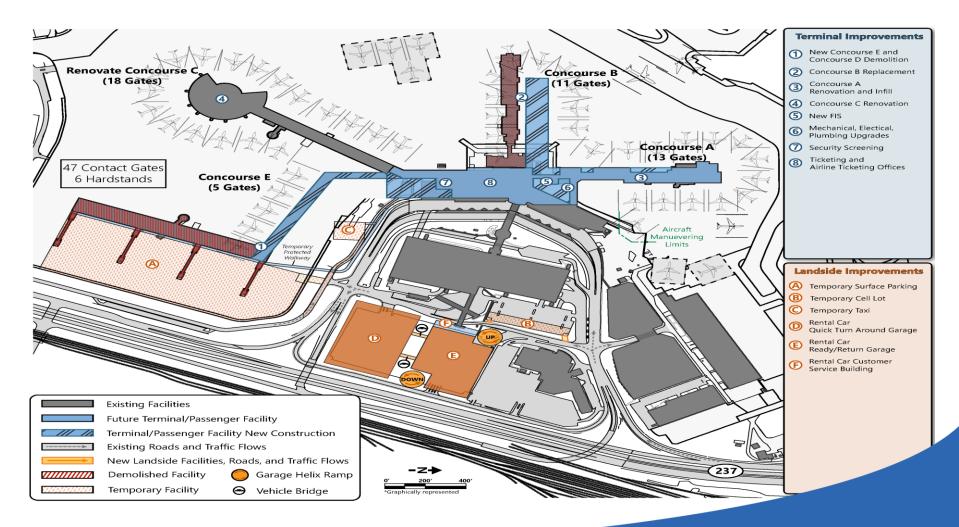


Terminal Layout Preferred Alternative



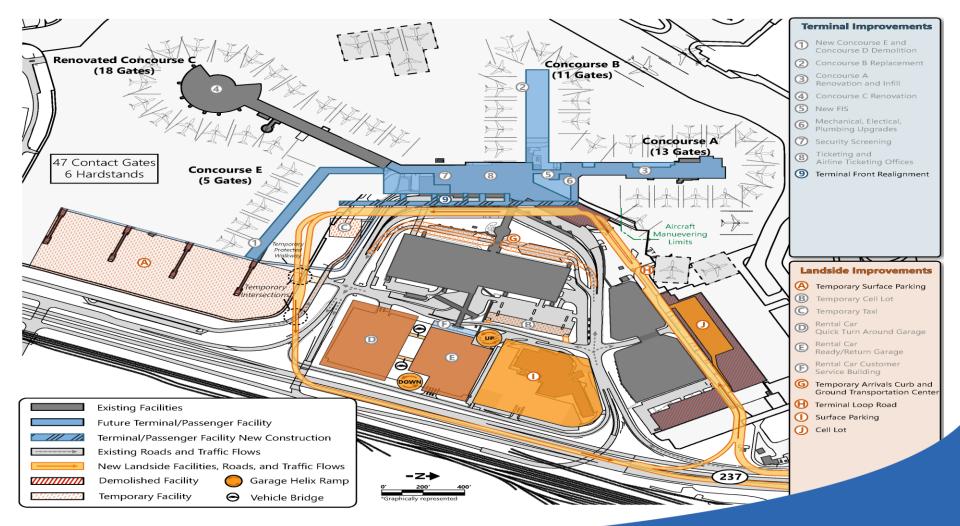


Master Plan Program Phasing PAL 2



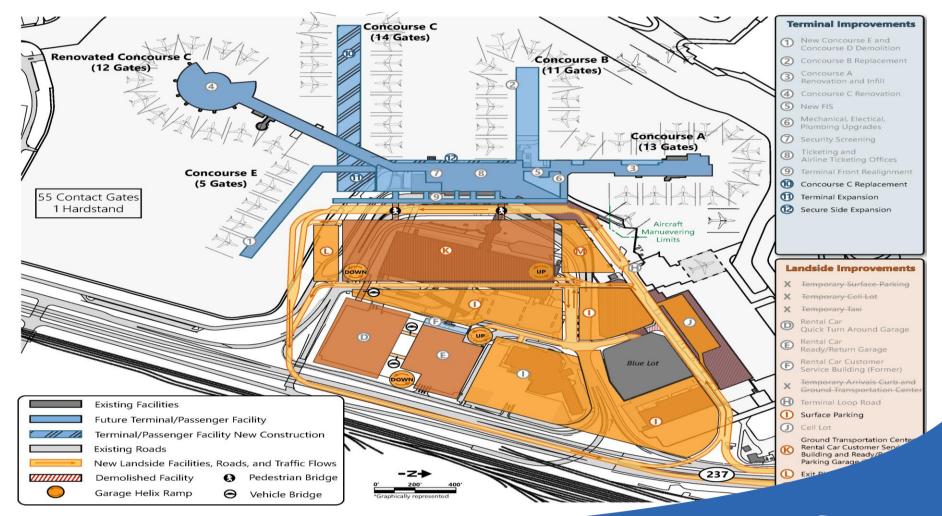


Master Plan Program Phasing PAL 2.5



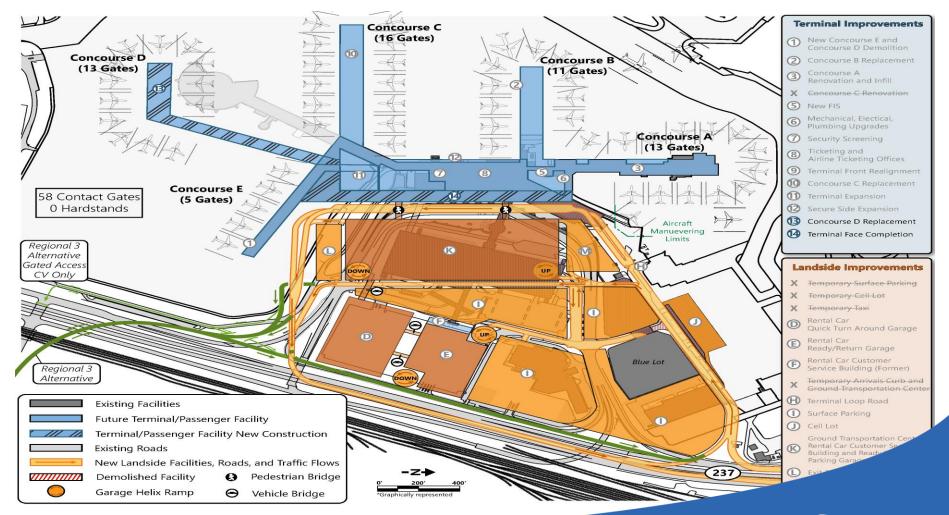


Master Plan Program Phasing PAL 3





Master Plan Program Phasing PAL 5






Program Costs Financial Summary

	Fan	Family 2		
Area	PAL 2	PAL 3 - PAL 5		
Terminal Building				
Terminal Building	\$225.4M	\$384.8M		
Concourse A	\$27.6M			
New Concourse B	\$178.3M			
Existing Concourse C	\$60.7M			
New Concourse C		\$208.8M		
Existing Concourse D	\$13.3M			
New Concourse D		\$179.0M		
New Concourse E	\$82.1M			
Terminal and Apron Project Cost by PAL	\$587.4M	\$772.6M		
Total - Terminal and Apron Project Cost	\$1,3	\$1,360.0M		
Landside and Other Airside Facility Costs				
Surface Parking Lots and New Cell Lot	\$17.1M	\$30.9M		
New Terminal Curb and Access Loop Road		\$54.1M		
Two New Garages, GTC, Rental Car Facilities, Taxi &	\$143.0M	\$406.8M		
Commercial Vehicle Facilities	Ş145.01VI			
Other Airport Facility Costs	\$32.7M	\$23.7M		
Landside Program Cost by PAL	\$192.8M	\$515.5M		
Total Program Cost by PAL	\$780.2M	\$1,288.1M		
Total Program Cost	\$2,0	\$2,068.3M		



What's Next

- Continue & Complete Master Plan Enabling Projects
- Complete FAA Review & Approvals
- Continue Internal Preparations
- Stakeholder Updates
- Financial Planning & Airline Lease Discussions





THANK YOU!

Dennis Kramer

Cleveland Hopkins International Airport Email: dkramer@clevelandairport.com

Telephone: +1-216-265-6793

