

Noise Compatibility Report

2021 Quarter 2 April - June



Disclaimer

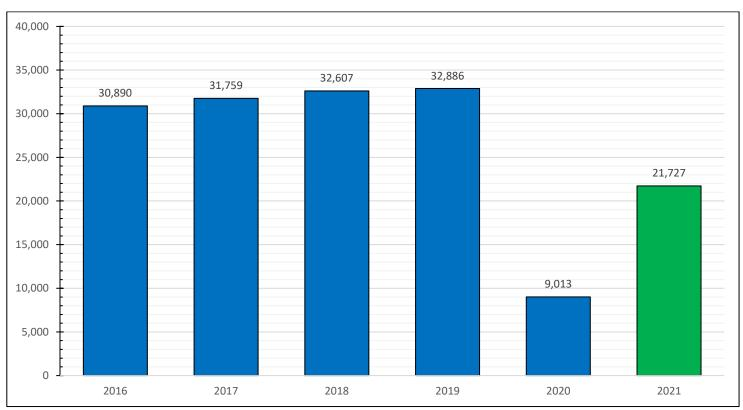
- The Noise Compatibility Plan (NCP) at Cleveland Hopkins International Airport (CLE) combines the existing approved Part 150 Noise Compatibility Plan with Air Traffic Control Tower (ATCT) requirements to ensure the safe and expeditious handling of air traffic. While safety is paramount to any aircraft operation, noise sensitivity to the surrounding communities is also of key importance in airport operations.
- ➤ CLE is not directly responsible for changes made to flight plans or routes of aircraft.
- Adherence to approved noise abatement measures is voluntary and subject to change based on weather, efficiency, and safety.
- The contents of this report are for informational purposes only. The information cannot be used for enforcement of any Noise Abatement Measure.
- Due to the large volume of data when reporting noise, not all noise and flight information can be shown in this report.
- If more information is needed, please contact the noise hotline and the airport will respond as soon as possible.



Aircraft Operations

Cleveland 2nd Quarter Operations 2016 – 2021

- There were **21,727** operations in the 2nd quarter 2021; this is a 58.5% increase over 2nd quarter 2020.





Fleet Mix

Cleveland Hopkins had **21,727** operations in Quarter 2 of 2021. Here are some of the notable aircraft that CLE welcomes and sends off on a regular basis.

Aircraft	Q2 Total
Boeing 737 Series	3,167
Embraer ERJ 145	802
Bombardier CRJ-900	2,818
Airbus A320	3,875
MD-11	201



Other notable aircraft operations include:

Aircraft	Q2 Total
Air Carrier	16,966
Air Taxi	3,042
General Aviation	1,620
Military	99

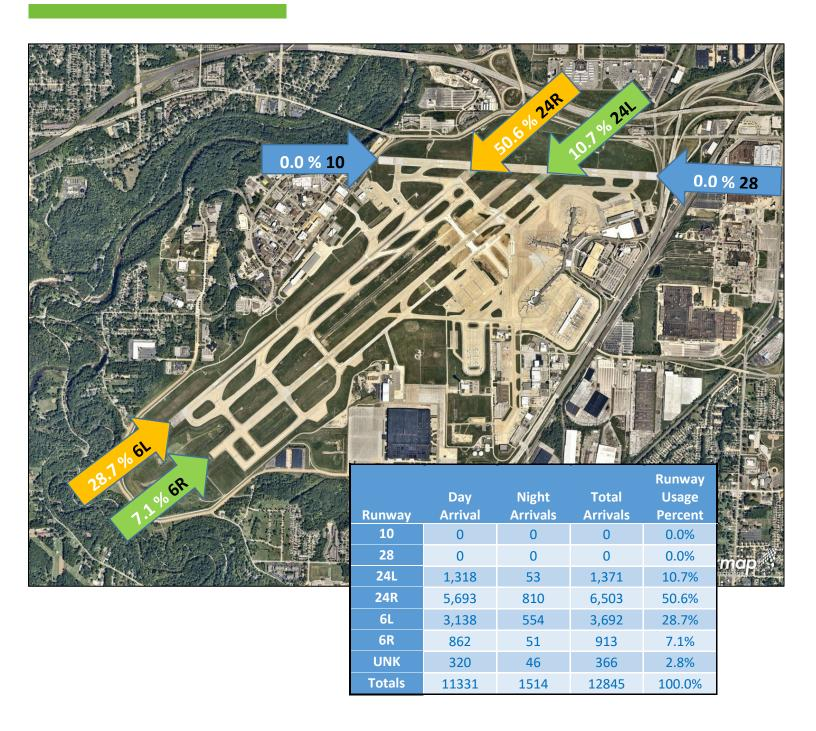






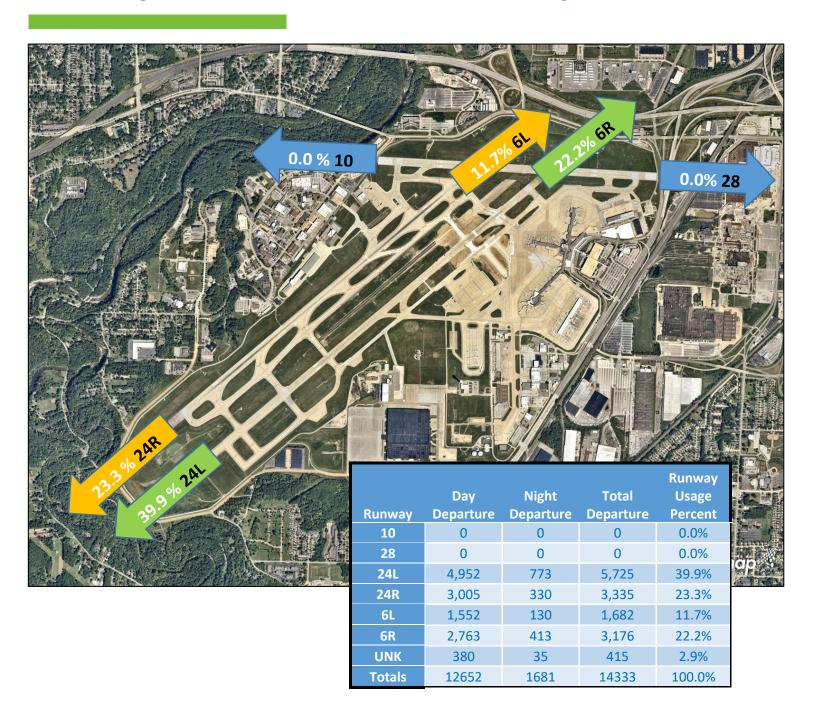


Runway Use: 2nd Quarter, 2021 Arrivals





Runway Use: 2nd Quarter, 2021 Departures

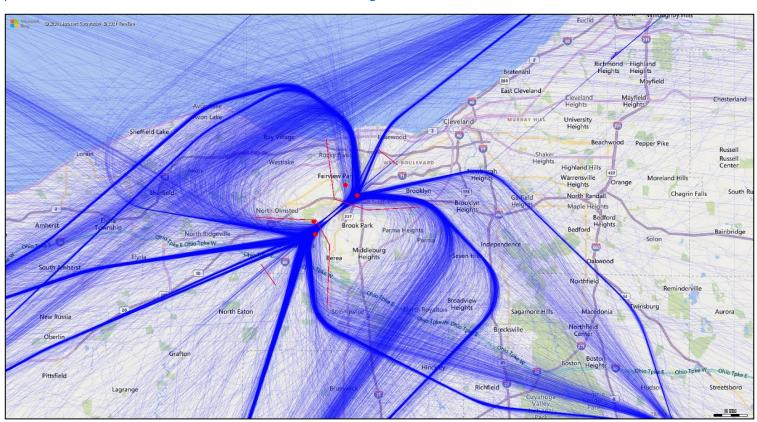




Departure Headings, 2nd Quarter: Day-time

2021 2nd quarter day-time departure flight tracks (jet propulsion only). Day-time reflects 06:00 am to 11:00 pm.

Of 10,123 departure flights only 693 (7%) were outside or too low for their respective departure corridor. These corridors represent the airspace through which aircraft depart and arrive. When an aircraft departs, it has a certain path it follows which is a function of altitude and heading.



Key:

Flight Tracks

Departure Gates

Noise Monitoring

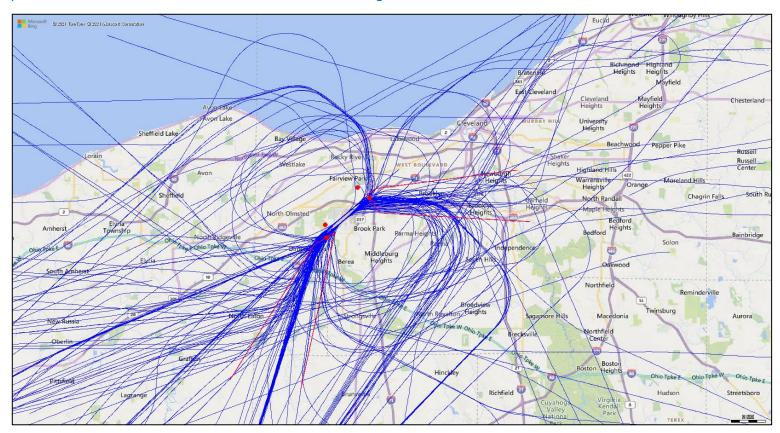
Station



Departure Headings, 2nd Quarter: Night-time

2021 2nd Quarter night-time departure flight tracks (jet propulsion only). Night-time reflects 11:00 pm to 06:00 am.

Of **887** departure flights only **15%** (134) were outside or too low for their respective departure corridor. These corridors represent the airspace through which aircraft depart and arrive. When an aircraft departs, it has a certain path it follows which is a function of altitude and heading.



Key:

Flight Tracks

Departure Gates

Noise Monitoring
Station



Arrival Headings, 2nd Quarter

Day-time and night-time arrivals for all of Quarter 2 are shown here (all propulsion types). Note that a voluntary measure or the Noise Compatibility Program calls for all aircraft arriving between 11:00 pm and 6:00 am, wind and weather permitting, to intercept final approach course no closer than four miles before touchdown.



Flight Tracks

Noise Monitoring Station



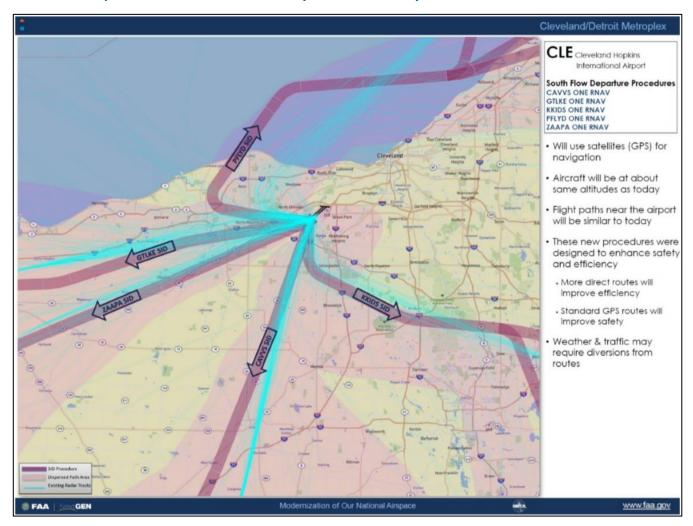
Metroplex: South Flow (Departures)

What is the Cleveland/Detroit Metroplex?

- Starting in mid-September 2018, the Federal Aviation Administration (FAA) made airspace changes in and around Cleveland and Detroit airports. These changes are part of the Cleveland-Detroit Metroplex project, which will bring updated satellite procedures to improve traffic flow.
- In most cases, aircraft will follow the same tracks that they do today. The difference is that aircraft will be using modernized procedures that replace dozens of decades-old conventional air traffic control procedures. In all, the Cleveland/Detroit Metroplex project includes 71 new satellite-based procedures. This project is a key component of the FAA's Next Generation Air Transportation System (NextGen) and a nationwide effort to build the foundation for future safety and efficiency improvements.

Source: https://www.clevelandairport.com/faa-makes-airspace-changes-clevelanddetroit-metroplex-project

South flow departures take off from Runway 24L and Runway 24R.



Note: Flight tracks are pre-metroplex and do not represent the current quarter.

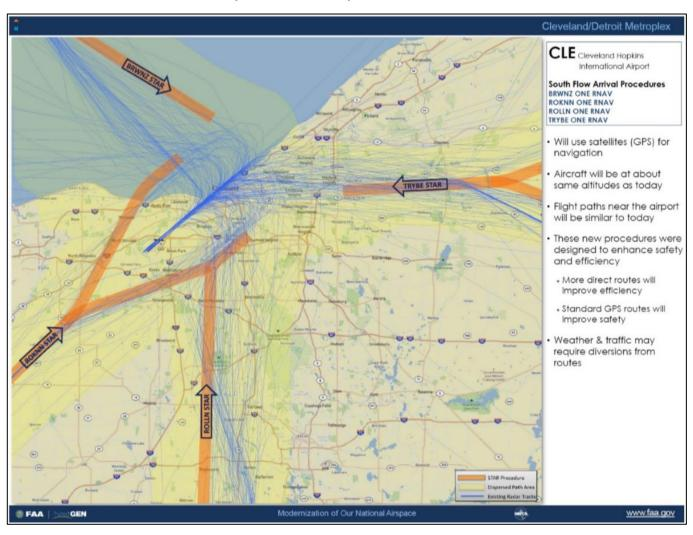
Source: www.metroplexenvironmental.com

Cleveland Hopkins International Airport



Metroplex: South Flow (Arrivals)

South flow arrivals land on Runway 24L and Runway 24R.



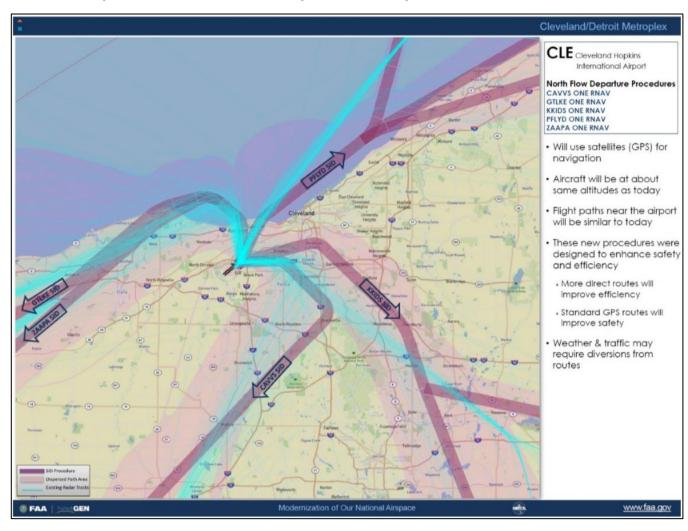
Note: Flight tracks are pre-metroplex and do not represent the current quarter.

Source: www.metroplexenvironmental.com



Metroplex: North Flow (Departures)

North flow departures take off from Runway 6L and Runway 6R.



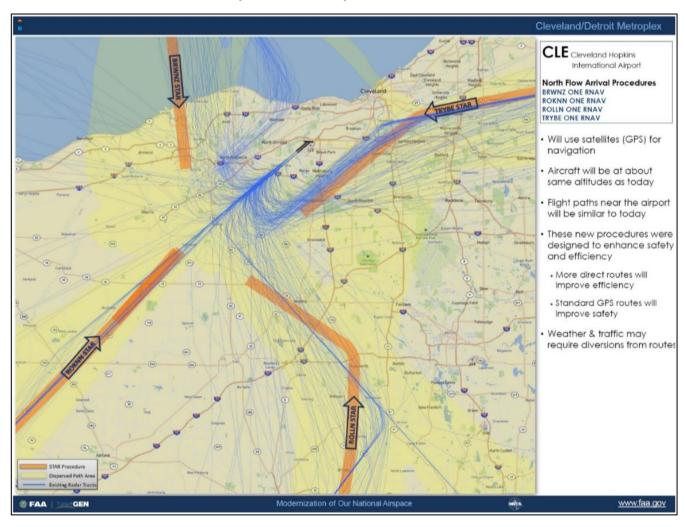
Note: Flight tracks are pre-metroplex and do not represent the current quarter.

Source: www.metroplexenvironmental.com



Metroplex: North Flow (Arrivals)

North flow arrivals land on Runway 6L and Runway 6R.



Note: Flight tracks are pre-metroplex and do not represent the current quarter.

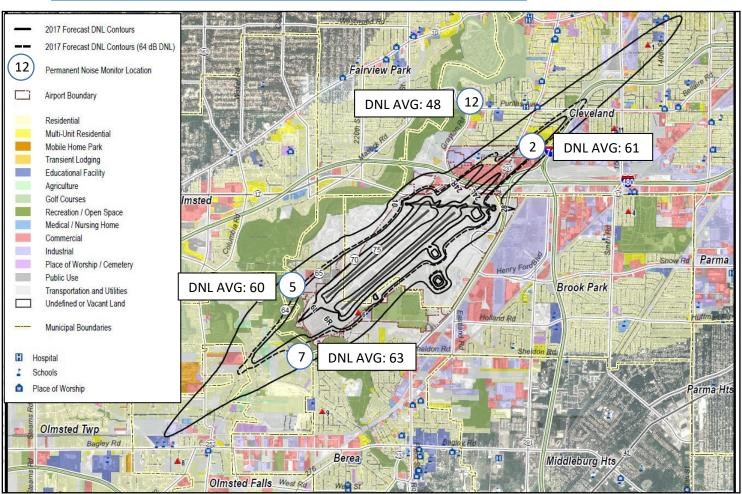
Source: www.metroplexenvironmental.com



Aircraft Noise: Average DNL by Noise Monitoring Station (NMS)

What is DNL?

- As FAA's primary metric for aviation noise analysis, the FAA has determined that the cumulative noise energy
 exposure of individuals to noise resulting from aviation activities must be established in terms of the daynight average sound level (DNL) in decibels (dB). The 65 DNL is the Federal significance threshold for aircraft
 noise exposure.
- If interested in the Fundamentals of Noise and Sound, please visit: https://www.faa.gov/regulations_policies/policy_guidance/noise/basics/





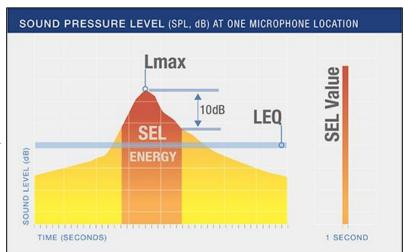
Top Three Lmax at Each NMS

Lmax is the single loudest point during a noise event.

Sounds Exposure Level (SEL) is a measure that takes into account all noises over the entire duration of the noise event.

Decibel (db) is the unit used to measure the intensity of a sound. The human ear hears sound pressures over a wide range. Decibels, which are measured on a *logarithmic* scale, correspond to the way our ears interpret sound pressures.

NMS – Noise Monitoring Station: For a map of these stations, refer to the precious page.



Source: www.faa.gov

Date and Time	NMS	Lmax (dB)	Sound Esposure Level (dB)	Duration (sec)	Operation	Aircraft	
6/08/2021 15:09	NMS02	93.2	98.9	15	Arrival 24R	Airbus A320	
4/06/2021 09:10	NMS02	92.4	98.4	18	Arrival 24L	MD-11	
4/19/2021 23:54	NMS02	91.8	96.2	14	Arrival 24L	Boeing 738	
6/07/2021 10:01	NMS05	97.9	105.2	38	Departure 24R	F-18H	
5/30/2021 14:03	NMS05	92.7	95.7	25	Departure 24R	Bombardier CRJ-900	
6/25/2021 19:57	NMS05	91.7	98.0	30	Departure 24R	Airbus A321	
4/11/2021 18:22	NMS07	92.2	100.9	39	Departure 24L	MD-81	
6/28/2021 19:58	NMS07	91.1	94.8	28	Arrival 24L	Airbus A320	
6/13/2021 21:28	NMS07	90.4	97.1	24	Departure 24R	Airbus A321	
5/20/2021 21:43	NMS12	87.8	95.3	24	Departure 6L	MD-11	
5/27/2021 21:40	NMS12	85.2	93.7	24	Departure 6L	MD-11	
5/19/2021 21:40	NMS12	85.0	93.7	27	Departure 6L	MD-11	



Do you have a noise complaint?

Please visit the <u>Symphony PublicVue</u> to submit a noise complaint. This site can also be found by going to https://www.clevelandairport.com/contact and click on "Learn More" under Noise Complaints. If you prefer to leave a message on our Noise Hotline, please call 216-898-5220. Please be patient while we take time to process your message and respond with the appropriate information.

